

MANUALLY OPERATED VALVE - M5

Series DP2

Cat No DP2 - 01 - 01

PANEL MOUNTING VALVE - M5


Features

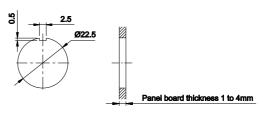
- Poppet seating arrangement
- □ Suitable for Panel mounting
- ☐ Mounting provision for individual unit
- □ Basic unit common for all the switches
- Wide range of switches available



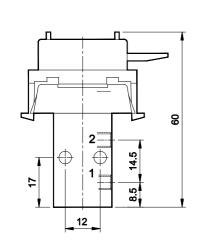
Technical Specifications

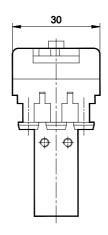
Model DP2				
Port size	M5			
Ambient / Medium Temperature	5° - 60° C			
Max. Working pressure	8 bar			
Stroke	2.5 mm			
Medium	Compressed air, Filtered, Lubricated			
Flow [®] (1 → 2)	130 lpm			
Materials of construction	Housing : Aluminium, Seals : Nitrile			

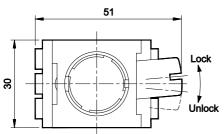




3 / 2 Stem actuated panel mounting valve









1 - Inlet, 2 - Outlet, 3 - Exhaust

7						
Ordering No	DP242P70					
Symbol	=__\\\\\\\\\\\\\\\\\\\\\\\\\\\\\\\\\					

[@] Inlet pressure 6 bar, and pressure drop 1 bar



MANUALLY OPERATED VALVE - M5

Series DP2

Cat No DP2 - 01 - 01

3 / 2 Stem actuated panel mounting valve with Actuator

Mushroom head " Push turn "		Mushroom head " Push function "		Tip head		Flush head	
Colour	Ordering No	Colour	Ordering No	Colour	Ordering No	Colour	Ordering No
Red	DP242P70-MT1A	Red	DP242P70-MP1A	Black	DP242P70-TH3A	Red	DP242P70-FH1A
						Green	DP242P70-FH2A
(2	a	2 1 3	F	1 3	Œ	2
Panel board thickness	S S S S S S S S S S S S S S S S S S S	Ø29 F	OFF ON ON S S S D D D D D D D D D D D D D D D D		629 6029 11 1 1 1 1 1 1 1 1 1 1 1 1 1 1 1 1 1 1		OZ9 5 OFF ON ON 11 19 11 19 11 11 11 11 11 11 11 11 11

Symmetric head			Lever head		Mushroom head with lock and key		
Colour	Ordering No	Colour	Ordering No	Colour	Ordering No		
Black	DP242P70-SH3A	Black	DP242P70-LH3A	Red	DP242P70-ML1A		
			(1 3 × 1 3				
8.5 4.5 68		8.5 14.5		50FF ON 829 98 11 97 97 97 97 97 97 97 97 97 97 97 97 97			
Lock Unlock		OFF E	OFF Unlock		Ø40 Lock Unlock		

How to Order

While ordering Manual & mechanical valves, mention the ordering number given in the corresponding tables.